Outline

VISUAL REHAB FOLLOWING A NEUROLOGICAL EVENT

- Red flags
- Sequence of action
- When should you refer?
- Relationship of eye/brain anatomy to perception/processing

DIAGNOSIS: VISUAL ACUITY & VISUAL FIXATION

- Screening methods
- Treatment and compensation strategies
- Visual fixation for the low functioning
- client
- Advanced technology options

DIAGNOSIS: OCULAR MOTOR ALIGNMENT & DEPTH PERCEPTION

- Determine the diagnosis
- Cover/uncover test
- Assessment, demonstration & lab practice
- Establish treatment protocols

Who Should Attend

- Occupational Therapists
- Certified Occupational Therapy Assistants
- Physical Therapists
- Physical Therapist Assistants
- Speech-Language Pathologists
- Audiologists
- Nurse Practitioners
- Physician Assistants
- Nurses

What to Bring

• Please bring colored pencils, markers, or highlighters.

Live Seminar Schedule

7:30: Registration/Morning Coffee & Tea 8:00: Program begins **Lunch:** 1 hour (on your own) 3:30: Program ends

There will be two 15-min breaks (mid-morning & mid-afternoon). Actual lunch and break start times are at the discretion of the speaker. A more detailed schedule is available upon request.

DIAGNOSIS: VISUAL FIELD CUT

- Anatomical review of the visual pathway
- Determine the diagnosis
- Assessment, demonstration & lab
- practice
- Peripheral test
- Confrontation test
- Establish treatment protocols

DIAGNOSIS: HEMI-SPATIAL NEGLECT & PUSHER SYNDROME/MIDLINE **ORIENTATION SHIFT**

- Determine the diagnosis
- Differentiate between cut and neglect • Why is left neglect more common than riaht?
- Assessment, demonstration & lab practice
- Simultaneous stimulus test
- Pencil and paper screeners
- Neuro handling principles
- Positioning strategies to rehabilitate • Establish treatment protocols

DOCUMENTATION & ADVOCACY FOR COVERAGE

- Objective data to incorporate
- Demonstrating improvement
- Develop goals for justification





The nation's top speakers and authors contact PESI first. If you are interested in becoming a speaker or have a new topic idea, please contact Orion Tarpley at otarpley@pesi.com or 715-855-5262.



HURRY OFFER EXPIRES November 15, 2019 rehab.pesi.com/freespanish

Bring any Training On-Site! **Cost Effective for Groups** Customizable

www.pesirehab.com/inhous

Flexible

Box 1 Clair

Visual Rehab After Neurological Events

Seeing the World Through New Eyes



Bloomington, MN Thursday December 12, 2019

Roseville, MN Friday December 13, 2019

REGISTER NOW: pesirehab.com/express/74420









Visual Rehab After Neurological Events

Seeing the World Through New Eyes



Advance your skills with intensive lab sessions

 Differentiation challenges addressed – is it a field loss or neglect? Strategies to achieve functional improvements for stroke/TBI clients Documentation tips to justify the need for continued treatment Evaluation skills for ocular motor skill impairment, visual field loss, visual spatial inattention & pusher syndrome/midline orientation shift Recommend interventions for ocular motor, field cut and neglect Low and no cost intervention options - for any setting

Bloomington, MN Thursday December 12, 2019

Roseville, MN Friday December 13, 2019



REGISTER NOW: pesirehab.com/express/74420 A NON-PROFIT ORGANIZATION CONNECTING KNOWLEDGE WITH NEED SINCE 1979

Visual Rehab After Neurological Events



Seeing the World Through New Eyes

Feeling lost in determining a treatment plan with a neurological client? Have you asked yourself:

- What is the best evidence-based therapy protocol?
- How do you know if you are facing a field loss or a neglect?
- How do you determine visual function when your client is confused?
- Is this a vision or cognitive impairment?

Michelle has been in that fog and come out the other side with wonderful, functional, and costconscience options to show and share. She sustains that therapy should be specific to the client's challenge and that requires an astute awareness of the impairment. This insight comes from clear assessments that are revealed in this course, along with functional treatment interventions to ensure successful therapy sessions. Michelle shares anecdotes and case studies that highlight how the protocols can be put in to practice. These stories assist in enlightening the inexperienced therapist and commiserating with the experienced therapist. The course content is largely interactive and offers numerous lab sessions proving the engaging experience that therapists crave!

Speaker



MICHELLE MIODUSZEWSKI, MS, OTR/L, has been practicing occupational therapy in acute, inpatient rehabilitation, and outpatient settings through her career. Visual rehabilitation following neurological events has been an area of focus. Michelle owns and operates Niagara Therapy, LLC, a team-oriented practice based in Erie, PA that offers OT, PT, and SLP to adults and children with neurological concerns. She also consults for legal, education, and professional situations.

Michelle is the AOTA Administration and Management Chairperson for the Rehabilitation and Disability Special Interest Section, National MS Society Board of Trustees, and is a National MS Society Partner in Care Designation. She was trained in NDT and NEURO-IFRAH (NDTC), Bioness Certified, REO Certified, SAEBO Certified, and specialized in vision and cognitive rehabilitation. A published writer by AOTA Press, she also teaches on topics such as IASTM, Neuro-Rehab/Neuro-Handling, vision, cognition, spasticity, ergonomics and complex wheelchair evaluations.

Speaker Disclosures:

Financial: Michelle Mioduszewski is the owner of Niagara Therapy, LLC. She receives a speaking honorarium from PESI, Inc. Non-financial: Michelle Mioduszewski is the AOTA Administration and Management Chairperson for the Rehabilitation and Disability Special Interest Section; and the National MS Society Board of Trustees.

Objectives

- Articulate an understanding of vision-based rehabilitation and the rehabilitation process.
- Articulate the description of ocular motor skill impairment, visual field loss, visual spatial inattention and midline syndrome.
- Demonstrate competent assessment of ocular motor skills, visual field loss, visual spatial inattention and midline syndrome.
- Discuss the difference between field impairment and neglect.
- Prescribe treatment interventions for ocular motor skills, visual field loss, visual spatial inattention and midline syndrome.
- Demonstrate effective documentation of assessment and intervention to justify skilled services.

Hassle-Free Cancellation Policy: If you contact us before the event date, you can exchange for a DVD on the subject (self-study continuing education credit may be available), a certificate to attend another seminar, or receive a tuition refund less a \$30 cancel fee. Substitutions are permitted at any time.



Seminar on DVD Package: You can purchase a self-study package on the subject. You will receive a set of DVDs that include a digital copy of the seminar manual and post-test/evaluation. You and your colleagues can receive CE hours for a nominal fee. To determine if homestudy credits are available for your profession go to www.pesirehab.com or call 800-844-8260. Check with your licensing board to verify acceptance of self-study credits for license renewal. Order today by using the order form on this brochure or by calling 800-844-8260

*Save by including this product with your seminar registration!



Optimizing Cognitive Rehabilitation Effective Instructional Methods

By McKay Moore Sohlberg, PHD, CCC-SLP & Lyn S. Turkstra, PHD, CCC-SLP

Rehabilitation professionals face a key challenge when working with clients with acquired cognitive impairments: how to teach new skills to individuals who have difficulty learning. Unique in its focus, this book presents evidence-based instructional methods specifically designed to help this population learn more efficiently. The expert authors show how to develop, implement, and evaluate an individualized training plan. They provide practical guidelines for teaching multistep procedures, cognitive strategies, the use of external aids, and more. Purchasers of this title can download 19 sample worksheets and forms; blank forms provided by the publisher and are a convenient 8 1/2" x 11" size.





PESI, Inc. is proud to offer this seminar (at these locations only) free of charge (on live seminar tuition) for veterans and active duty military personnel. Limited seats available; advance online registration required.

Live Seminar Continuing Education Credit Information

Credits listed below are for full attendance at the live event only. After attendance has been verified, pre-registered attendees will receive an email from PESI Customer Service with the subject line, "Evaluation and Certificate" within one week. This email will contain a link to complete the seminar evaluation and allow attendees to print, email or download a certificate of completion if in full attendance. For those in partial attendance (arrived late or left early), a letter of attendance is available through that link and an adjusted certificate of completion reflecting partial credit will be issued within 30 days (if your board allows). Please see "LIVE SEMINAR SCHEDULE" on this brochure for full attendance start and end times. NOTE: Boards do not allow credit for breaks or lunch.

If your profession is not listed, please contact your licensing board to determine your continuing education requirements and check for reciprocal approval. For other credit inquiries not specified below, or questions on home study credit availability, please contact cepesi@pesi.com or 800-844-8260 before the event.

Materials that are included in this course may include interventions and modalities that are beyond the authorized practice of mental health professionals. As a licensed professional, you are responsible for reviewing the scope of practice, including activities that are defined in law as beyond the boundaries of practice in accordance with and in compliance with your profession's standards. PESI, Inc. offers continuing education programs and products under the brand names PESI, PESI Healthcare, PESI Rehab and Psychotherapy Networker.

Nurses, Nurse Practitioners, and Clinical Nurse Specialists: PESI, Inc. is accredited as a provider of continuing nursing education by the American Nurses Credentialing Center's Commission on Accreditation

Nurses in full attendance will earn 6.0 contact hours. Partial contact hours will be awarded for partial attendance



PESI, Inc. is an AOTA Approved Provider of continuing education. Provider #: 3322. Full attendance at this course qualifies for 6.0 contact hours or .6 CEUs in the Category of Domain of OT and Occupational Therapy Process Partial credit will be issued for partial attendance The assignment of AOTA CEUs does not imply endorsement of specific course content, products, or clinical procedures by AOTA. Course Level: Intermediate.

Physical Therapists & Physical Therapist Assistants:

This activity consists of 6.0 clock hours of instruction that is applicable for physical therapists. CE requirements for physical therapists vary per state/jurisdiction. Please retain the certificate of completion that you receive and use as proof of completion when required

Minnesota Physical Therapists & Physical Therapist Assistants: This course has been submitted to the Minnesota Board of Physical Therapy for review. Credit is pending.

Wisconsin Physical Therapists & Physical Therapist Assistants: This course has been submitted to the Wisconsin Physical Therapy Association. Credit is pending.

Physician Assistants: For the most up-to-date credit information, please go to: www.pesi.com/events/detail/74420.



Board of the American Speech-Language-Hearing in speech-language pathology

and audiology. See course information for number of ASHA CEUs, instructional level and content area. ASHA CE Provider approval does not imply endorsement of course content, specific products or clinical procedures.

Audiologists: This course is offered for .6 ASHA CEUs (Intermediate level, Related area)

AUDIOLOGISTS ONLY: To be reported to ASHA, while completing the online post-test/evaluation, please answer YES to the question: "Are you a Speech-Language Pathologist and/ or Audiologist requesting to have your credit hours reported to the ASHA CE Registry to earn ASHA CEUs?" while completing the online post-test/evaluation, please send an email to cepesi@pesi.com with the following information: full title of the activity, speaker name, date of live activity, date you completed the post-test, and your name and your license number. If you did answer ves, you do not need to do anything further.

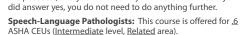
SPEECH-LANGUAGE PATHOLOGISTS ONLY: To be reported to ASHA, while completing the online post-test/evaluation,

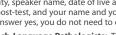
please answer YES to the question: "Are you a Speech-Language

Pathologist and/or Audiologist requesting to have your credit

hours reported to the ASHA CE Registry to earn ASHA CEUs?" while completing the online post-test/evaluation, please send

an email to cepesi@pesi.com with the following information:







ADA NEEDS

Other Professions: This activity qualifies for 360 minutes of instructional content as required by many national, state and local licensing boards and professional organizations. Save your course outline and certificate of completion, and contact your

口恐口 SCAN HERE FOR A SPECIAL OFFER ON **BOOKS & CARD DECKS**

Please have credit

FAX 800-554 MAIL

PESI Rehab PO Box 1000 Eau Claire, WI 54702-1000

(651) 636-4567

Register now!

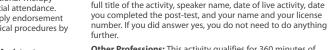
two weeks prior to the seminar date WALK-INS

of seminar.

TUITION OPTIONS

reaistration reauired

Advance registration required.







How to Register

VISUAL REHAB AFTER NEUROLOGICAL EVENTS: SEEING THE WORLD THROUGH NEW EYES Questions? Visit www.pesirehab.com/fags, or call 800-844-8260

ONLINE pesirehab.com/express/74420	 Please complete entire form (to notify you of seminar changes): please print; staple duplicate forms. Mail Code: 				
PHONE 800-844-8260 Please have credit card available	Employer Name	side Profession			
fax 800-554-9775	Dept/Floor/Suite	_ County			
MAIL PESI Rehab PO Box 1000 Eau Claire, WI 54702-1000	Home/Cell Ph () Dept. Ph () *E-mail address				

*Registrant's e-mail is required to receive your certificate of completion and registration confirmation

2 Check location: (make copy of locations)

□ BLOOMINGTON, MN

December 12, 2019 74420BLO Marriott Minneapolis Airport 2020 American Boulevard East • 55425

December 13, 2019 74420RSV DoubleTree by Hilton Roseville Minneapolis 2540 North Cleveland Avenue • 55113

pesirehab.com/express/74420

We would be happy to accommodate your ADA needs; please call at least

Walk-ins are welcome but admission cannot be guaranteed. Call M-F 7:00-6:00 Central Time for space availability if registering within one week

• FREE Military Tuition: PESI, Inc. is proud to offer this seminar (at these locations only) free of charge (on live seminar tuition) for veterans and active duty military personnel. Limited seats available: advance online

 \$30 Tuition: If you are interested in being our registration coordinator for the day, go to: www.pesirehab.com/coord for availability and job description, or call our Customer Service Dept. at 800-844-8260.

Groups of 10 or more: Call 800-844-8260 for discounts

Discounted Student Rate: As part of its mission to serve educational needs, PESI, Inc. offers a reduced rate of 50% off standard tuition for students. Enclose a current student schedule with registration form. Go to www.pesirehab.com/fags or call 800-844-8260 for details.

Cannot be combined with other discounts

3 Check tuition:

Tu

Ś2 of the options below: ore preregistering together — OR— □ single registration postmarked 3 weeks prior to seminar date

\$229.99 standard

Add-On Product

Distributed at seminar—FREE SHIPPING!

\$57.00* Optimizing Cognitive Rehabilitation book

*Attendees add applicable state and local taxes except in AK, DE, MT, NH, OR

4 Indicate method of payment:

ALL REGISTRATIONS MUST BE PREPAID. Purchase orders welcome (attach copy).

Check enclosed payable to PESI, Inc.

D MC □ VISA 16 digits 13-16 digits 15 digits

AE Discover Novus

Card #

Card Exp.__

V-Code #*:

Signature

(*MC/VISA/Discover: last 3-digit # on signature panel on back of card.) (*American Express: 4-digit # above account # on face of card.)

CAN'T ATTEND THE SEM	MINAR?
See below for individual	product order

Visual Rehab After Neurological Events: Seeing the World Throuah New Eves

- Seminar on DVD* \$219.99 (RNV020696)
- Optimizing Cognitive Rehabilitation book* \$57.00 (SAM074335)

CE hours and approvals on products may differ from live CE approvals.	Product total \$
*Shipping is \$6.95 first item + \$2.00 each	*Shipping Subtotal
add'l item. **Residents add applicable state and	**Tax
local taxes except in AK, DE, MT, NH, OR	TOTAL

iitio	<u>on</u>	W	th	se	m	n	ar	m	õ
209	9.9	99	– c	hc	oos	e	on	ie	С
	ре	er p	ers	on	for	2	or	m	0